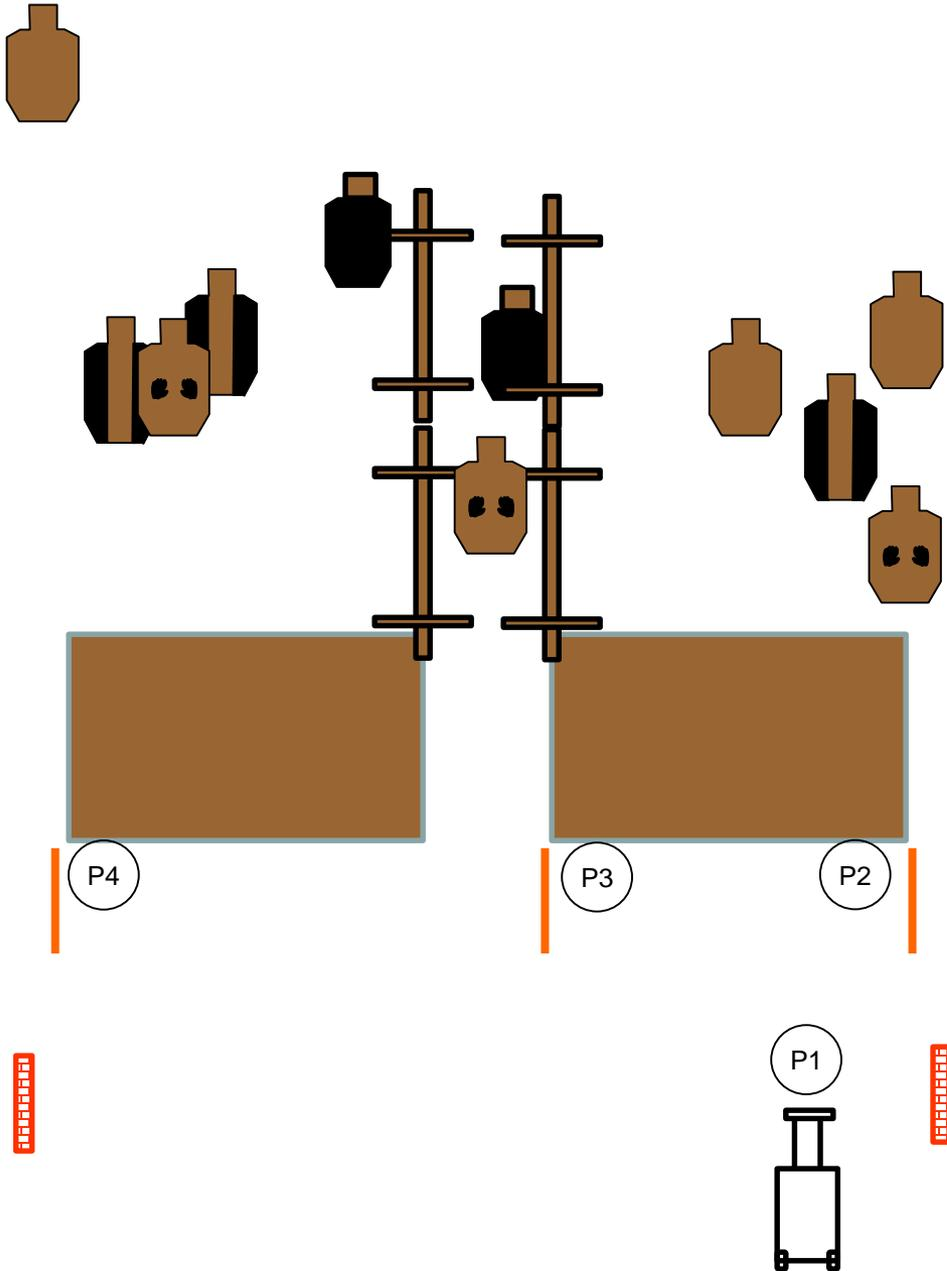




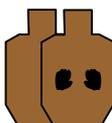


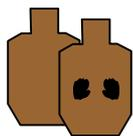
Scenario	You're deer hunting in the valley when a bunch of illegals try to rob you.
Scoring	Vickers
Concealment	Mandatory
Starting Position	P1 Seated holding rifle in both hands looking out the window. Gun loaded to division capacity.
Description	At the signal, lean gun in a safe manner and engage visible targets through window while seated. Proceed to P2 and engage visible targets from cover. Proceed to P3 and engage remaining targets from cover.
Scored shots	17
Targets	5 x plain, 3 x NT, 1 x skunk, 1 x head
Props	popper, swinger, rifle stock
Setup notes	
SO Notes	
BAY A	

Deer Hunt	Mark Stavrakis	12-2018
-----------	----------------	---------



Scenario	It's been a long trip and you're walking from the car to check in at the Flea Bite hotel. You walk into a bunch of gang-bangers and have to get to safety with your suitcase.
Scoring	Vickers
Concealment	Mandatory
Starting Position	P1 Holding the suitcase handle in weak hand. Gun loaded to division capacity.
Description	At the signal, go to P2 while pulling suitcase with weak hand. At P2 engage all targets while holding suitcase handle in weak hand. Then proceed to P3 pulling suitcase in weak hand and engage target with strong hand only while holding suitcase handle in weak hand. At P4 engage all targets from cover while holding suitcase handle in weak hand. All targets get 2 shots each.
Scored shots	16
Targets	3 x open, 3 x NT, 3 x skunks, 2 x head
Props	Suitcase
Setup notes	
SO Notes	
BAY B	

Flea Bag Hotel Hell	Mark Stavrakis	12 - 2018
----------------------------	----------------	-----------

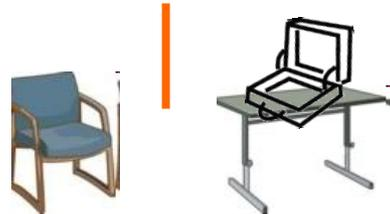

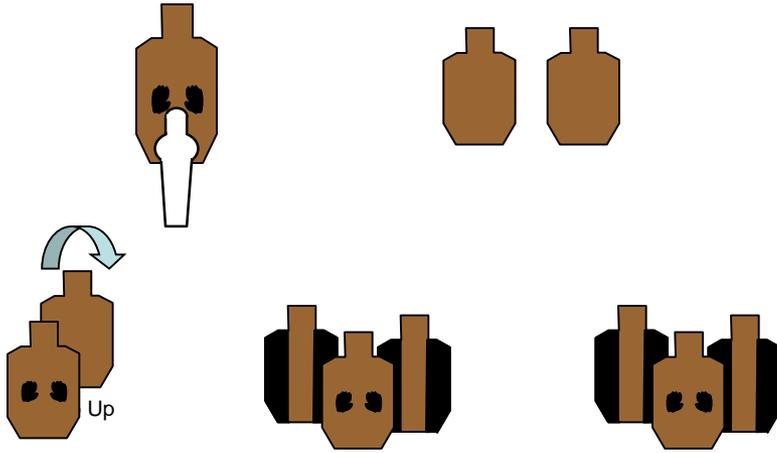


P1

Scenario	You took a round through your strong hand but you still need to defend yourself. PCC shooters took a round through the weak hand.
Scoring	Vickers
Concealment	Mandatory
Starting Position	P1 Gun loaded to division capacity in strong hand at low ready with weight secured to strong hand wrist so that it hangs below hand. Weight MUST dangle, not held up by weak hand. PCC shooters has weight in weak hand.
Description	At the signal, engage all targets in tactical priority, near to far with 2 shots each. 4 rows of targets.
Scored shots	16
Targets	4 x plain, 3 x NT, 2 x head, 2 x skunk
Props	
Setup notes	Bring 2 extra head-only targets to stage
SO Notes	PCC shooters have weight on weak hand
	BAY C

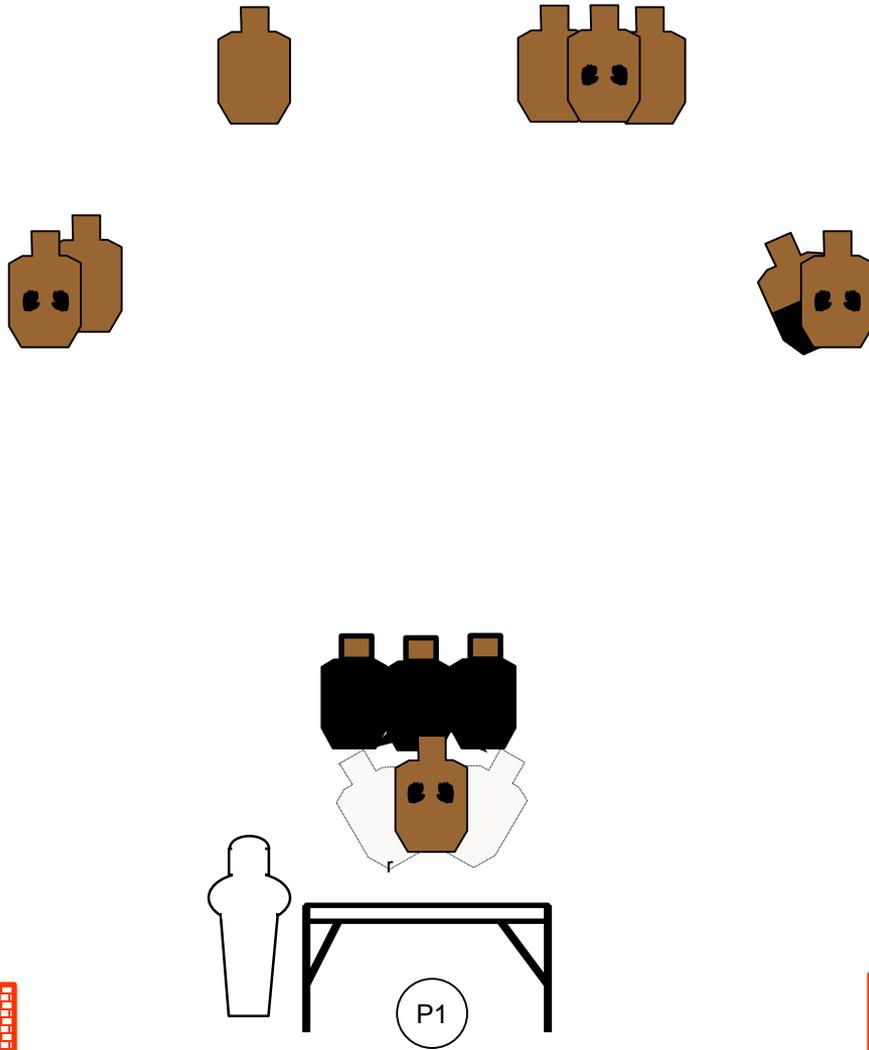


I'm wounded	Mark Stavrakis	12 – 2018
--------------------	----------------	-----------

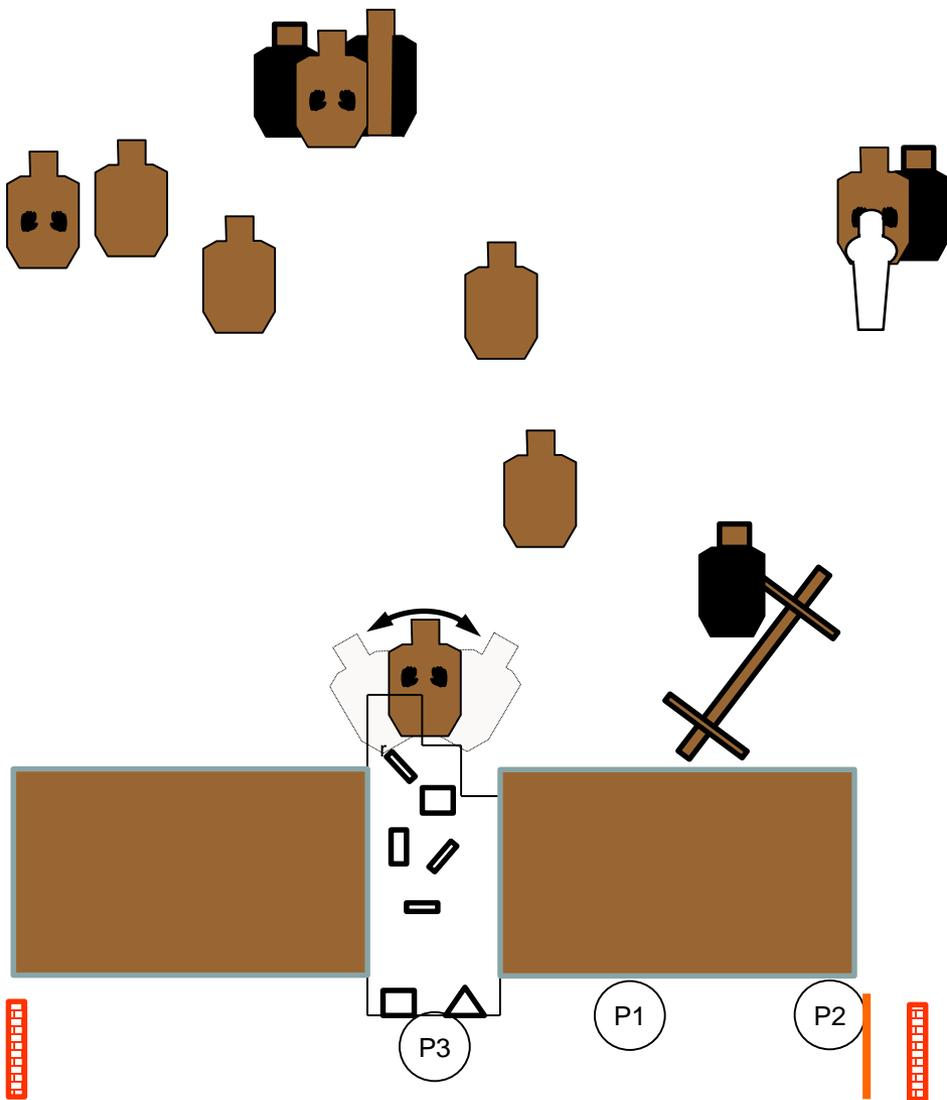


Scenario	You're at the jewelry store to pick up a Christmas gift when a gang comes in to rob the place. It goes bad and they take several hostages. You're the one with a LTC so you have to free them using an office window for cover.
Scoring	Vickers
Concealment	Mandatory
Starting Position	P1 in chair facing UP RANGE Gun loaded to division capacity in briefcase with ammo.
Description	At the signal retrieve gun and ammo from briefcase and proceed to window and remove cover. From the window engage all targets with 2 shots each. Steel must fall.
Scored shots	15
Targets	3 x plain, 4 x NT, 4 x skunk
Props	Popper, pop-up, briefcase
Setup notes	
SO Notes	
BAY D	

Free the Hostages	Mark Stavrakis	12-2018
--------------------------	----------------	---------

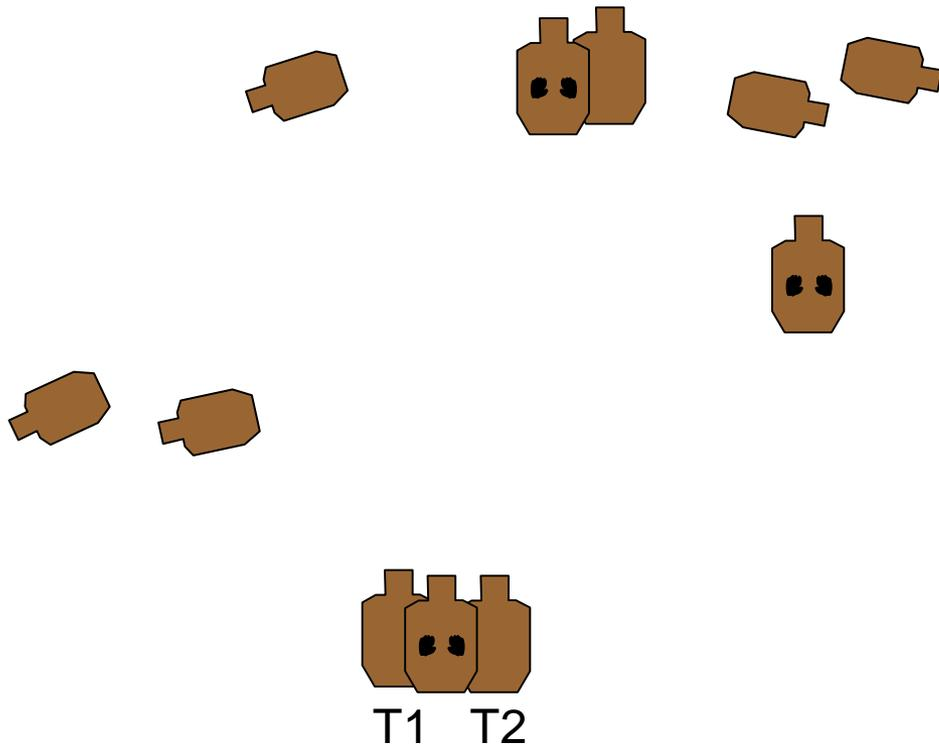


Scenario	Your meeting a customer for dinner and a gang comes in to rob everybody. You know your liberal customer is not armed so you have to get him out of the way.
Scoring	Vickers
Concealment	Mandatory
Starting Position	P1 Seated with hands on table. Gun loaded to division capacity.
Description	At the signal push customer to the ground with BOTH HANDS . Then engage all targets near to far standing or sitting. There are 3 rows to engage. All paper gets 2 shots each.
Scored shots	16
Targets	4 x plain, 4 NT, 3 x heads, 1 bottom HC
Props	BIG rear falling popper, swinger.
Setup notes	Make 3 extra head targets
SO Notes	
	BAY E



Scenario	
Scoring	Vickers
Concealment	Mandatory
Starting Position	P1 Facing up range. Gun loaded to division capacity.
Description	At the signal turn and proceed to P2 and engage targets. Then proceed to P2 and engage all targets through openings of your choice. Steel must fall before leaving P1. All paper gets 2 shots each.
Scored shots	17
Targets	4 x plain, 4 x NT, 1 x skunk, 3 x heads
Props	Cut out wall. Popper Swinger
Setup notes	
SO Notes	
	BAY F

Duck and Weave	Mark Stavrakis	12-2018
-----------------------	----------------	---------



P1

Scenario	You're out camping and mistakenly set up in a pot farm. While you're tending to the fire the pot farmers and their dogs and girlfriends come out to get rid of you.
Scoring	Vickers
Concealment	Mandatory
Starting Position	P1 On both knees with stick in strong hand. Gun loaded to division capacity. If shooter cannot physically kneel sitting on a stool is acceptable.
Description	While on your knees, at the signal, throw the stick at T1 to distract him, then draw and engage T1 & T2 with 2 shots to the body and 1 to the head each. Then engage remaining targets with 2 shots each in tactical priority.
Scored shots	18
Targets	3 x plain, 3 x NT, 5 x dogs
Props	
Setup notes	
SO Notes	
	BAY X

Pot Farm	Mark Stavrakis	12 - 2018
-----------------	----------------	-----------